

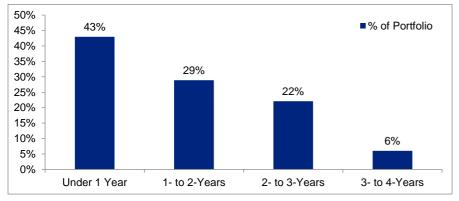
## Unified Government of Wyandotte County and Kansas City, Kansas Investment Portfolio Compliance Report September 30, 2016

### **Investment Summary - Aggregate Portfolio**

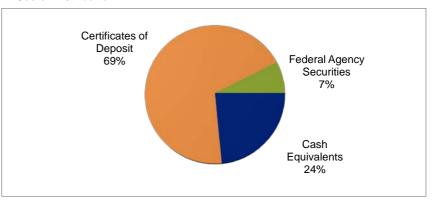
Security Type	Original Cost	Market Value <sup>1</sup>	Amortized Cost <sup>2</sup>	% of Portfolio	% Permitted by Policy	In Compliance	# of Days to Maturity <sup>3</sup>	Average Yield <sup>3</sup>
Cash Equivalents	\$35,042,000	\$35,042,000	\$35,042,000	23.5%	100%	✓	1	0.51%
Temporary Notes	\$82,125	\$82,125	\$82,125	0.1%	10%	✓	1	1.10%
Total Liquidity	\$35,124,125	\$35,124,125	\$35,124,125	23.5%			1	0.51%
Certificates of Deposit	\$103,000,000	\$103,000,000	\$103,000,000	69.0%	100%	✓	679	1.18%
Federal Agency Securities	\$11,083,263	\$11,107,310	\$11,042,454	7.4%	50%	✓	431	0.84%
Total Securities	\$114,083,263	\$114,107,310	\$114,042,454	76.5%			501	1.14%
otal Portfolio	\$149,207,388	\$149,231,435	\$149,166,579	100%			501	0.99%

<sup>1.</sup> Market values provided by UMB Bank, Third-Party Safekeeping Custodial Agent.

## Maturity Distribution<sup>5</sup>



#### **Sector Distribution**



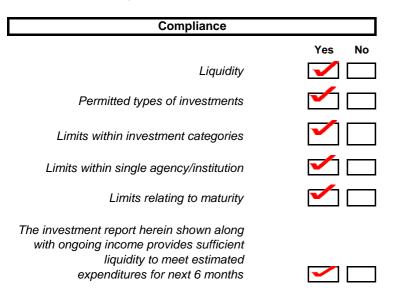
<sup>4.</sup> The portfolio is compliant with its liquidity standard. To ensure sufficient liquidity at least 25% of the market value of the portfolio is invested in liquid securities or deposits with a remaining maturity of six months or less.

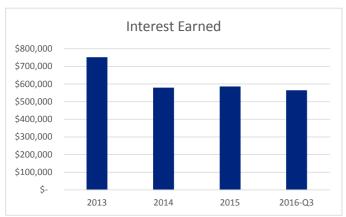
<sup>2.</sup> Amortized cost is the original cost of the principal of the security adjusted for the amount of the periodic reduction of any discount or premium from the purchase date until the date of the report.

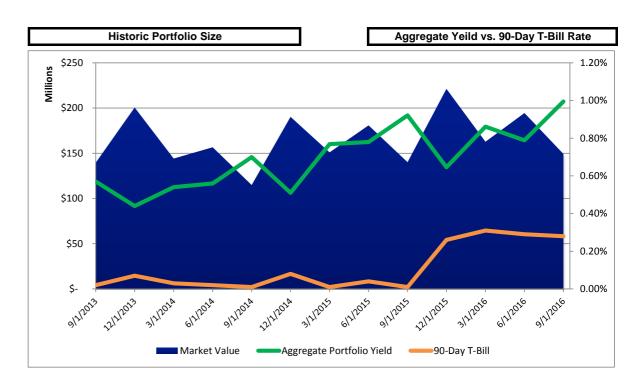
<sup>3.</sup> Averages shown are weighted averages calculated based on original cost. Average maturity is shown as days.



## Unified Government of Wyandotte County and Kansas City, Kansas Investment Portfolio Compliance Report September 30, 2016











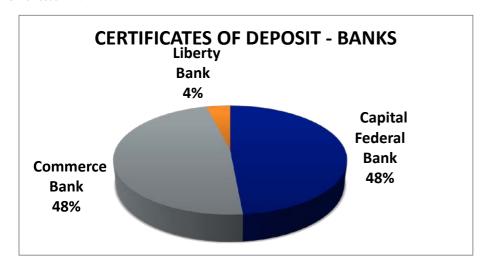
# Unified Government of Wyandotte County and Kansas City, Kansas Investment Portfolio Compliance Report September 30, 2016

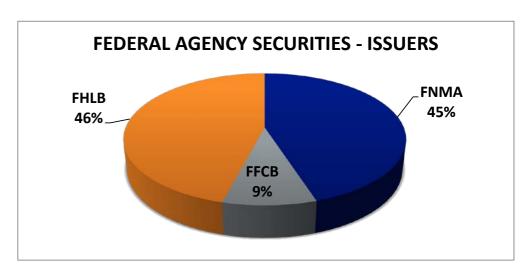
**Issuer Detail - Aggregate Portfolio** 

	Original Cont	Market Value <sup>1</sup>	% of	% Permitted by	In	Weighted	Weighted
Issuer	Original Cost		Portfolio	Policy	Compliance <sup>3</sup>	Maturity <sup>2</sup>	Yield <sup>2</sup>
UMB, Wyandotte Operating	34,720,000	34,720,000	23%	60%	✓	1	0.51%
UMB, Wyandotte Health	322,000	322,000	0.2%	60%	✓	1	0.51%
Cash Equivalents	35,042,000	35,042,000	23%	100%	✓	1	0.51%
<b>Temporary Notes</b>	82,125	82,125	0.1%	50%	✓	1	1.10%
Capital Federal Bank	50,000,000	50,000,000	34%	60%	✓	977	1.16%
Commerce Bank	49,000,000	49,000,000	33%	60%	$\checkmark$	586	1.21%
Liberty Bank	4,000,000	4,000,000	3%	60%	✓	818	1.24%
Certificates of Deposit	103,000,000	103,000,000	69%	100%	✓	679	1.18%
FNMA	4,995,774	4,999,250	3%	0%	✓	157	0.96%
FFCB	1,000,858	1,004,310	1%	0%	✓	357	0.64%
FHLB	5,086,631	5,103,750	3%	0%	✓	714	0.77%
Federal Agency Securities	11,083,263	11,107,310	7%	50%	✓	431	0.84%
Grand Total	149,207,388	149,231,435	100%	100%	✓	501	0.99%

<sup>1.</sup> Market values provided by UMB Bank, Third-Party Safekeeping Custodial Agent.

<sup>3.</sup> Per issuer limit.





<sup>2.</sup> Averages shown are weighted averages calculated based on original cost. Average maturity is shown as days.



## Unified Government of Wyandotte County and Kansas City, Kansas Investment Portfolio Compliance Report 3rd Quarter 2016 - July 1, 2016 - September 30, 2016

**Quarterly Transactions Detail - Aggregate Portfolio** 

Settlement Date	CUSIP	Issuer	Coupon	Maturity Date	Par	<b>Original Cost</b>
Thru Q3	NA	UMB, Wyandotte Operating	0.510%	10/3/2016	(48,661,000)	(48,661,000)
Thru Q3	NA	UMB, Wyandotte Health Reserve	0.510%	10/3/2016	(270,000)	(270,000)
Cash Equivalents					(48,931,000)	(48,931,000)
9/13/2016	70146622	Capitol Federal CD	1.120%	9/13/2019	1,000,000	1,000,000
9/16/2016	70147531	Capitol Federal CD	1.120%	9/16/2019	1,000,000	1,000,000
9/21/2016	70148177	Capitol Federal CD	1.120%	9/23/2019	1,000,000	1,000,000
9/23/2016	70148245	Capitol Federal CD	1.120%	9/23/2019	1,000,000	1,000,000
9/28/2016	70148362	Capitol Federal CD	1.090%	9/27/2019	1,000,000	1,000,000
9/13/2016	70146623	Capitol Federal CD	1.330%	9/11/2020	1,000,000	1,000,000
9/16/2016	70147530	Capitol Federal CD	1.330%	9/16/2020	1,000,000	1,000,000
9/21/2016	70148178	Capitol Federal CD	1.330%	9/23/2020	1,000,000	1,000,000
9/23/2016	70148246	Capitol Federal CD	1.330%	9/23/2020	1,000,000	1,000,000
9/28/2016	70148363	Capitol Federal CD	1.300%	9/28/2020	1,000,000	1,000,000
Purchases					10,000,000	10,000,000
5/22/2013	70106397	Capitol Federal CD	0.470%	7/24/2016	(5,000,000)	(5,000,000)
2/27/2014		Temp Note 2014-IV	0.700%	8/1/2016	(75,125)	(75,125)
9/25/2014	3136FPGJ0	FNMA CPN 2.2%	0.606%	9/15/2016	(1,000,000)	(1,031,813)
9/15/2015	121989403/1	Bank of Labor	0.450%	9/21/2016	(95,000)	(95,000)
9/21/2015	32823	Liberty Bank	0.400%	9/21/2016	(95,000)	(95,000)
Calls/Maturities		·			(6,265,125)	(6,296,938)
Total					(45,196,125)	(45,227,938)